COMMUNITY SERVICES BLOCK GRANT (CSBG) TRIBAL PLAN & APPLICATION

TOOL GUIDE FOR TRIBES & TRIBAL ORGANIZATIONS



A resource provided by the CSBG Tribal Training and Technical Assistance Program

June 2019

Under contract with the HHS/ACF Office of Community Services, the CSBG Training & Technical Assistance Program for Tribes and Tribal organizations connects CSBG Tribal grantees and provides information and assistance through webinars, conferences, and direct phone support to maximize the impact of CSBG funding. The program offers free comprehensive training and technical assistance, tools and resource materials, and 1:1 phone consultation.

TABLE OF CONTENTS

- I. Fillable-PDF Form Guidance
- II. CSBG Tribal Plan Guidance
- III. CSBG Tribal Plan & Application Materials
- IV. Reviewing & Saving Completed Tools
- v. Adding Signatures to the CSBG Tribal Plan & Application Fillable-PDF Tool
- VI. Submitting the CSBG Tribal Plan & Application Materials to OCS
- VII. Help is Available

INTRODUCTION

We're glad you will be applying for CSBG funding for Tribes and Tribal Organizations!

The Community Services Block Grant (CSBG) program provides Native American and Alaska Native Tribes and Tribal Organizations with critical funds to address the causes and conditions of poverty in their communities. CSBG is a flexible block grant that can support a range of services and activities in response to community needs. Funding is provided directly to state and federally-recognized Tribes and Tribal organizations through the U.S. Department of Health and Human Services' Office of Community Services (OCS). For more information, view our *Introduction to the Community Services Block Grant (CSBG)* webinar.

The CSBG Training & Technical Assistance Program for Tribes and Tribal Organizations has created the following guide to enable new and renewing CSBG Tribal grantees to use the *CSBG Tribal Plan & Application Fillable-PDF Tool*. The guide provides step-by-step directions for completing the fillable-PDF for an easy and seamless application process.

Reminders:

All CSBG Tribal Plan and application materials are due by **September 1** every year.

All CSBG Tribal Annual Reports are due by **December 30** every year.

All new & renewing applicants must submit relevant application materials. (Note: Tribal grantees in the middle of an approved two-year Tribal Plan are still required to submit an updated SF-424M by September 1st and Annual Report by December 3oth *every year* in order to receive funding.)

CSBG funding for each fiscal year is subject to the receipt and approval of all required CSBG application materials.

As you work through the application, please remember that help is available anytime from the CSBG Tribal Training & TA team at tribalta@luxcg.com or 301-244-3557.

Let's get started!

FILLABLE-PDF FORM GUIDANCE

Before you begin, please read through all of the following information carefully to ensure easy access to the fillable-PDF tools.

Save the tool to your computer before completing it

Please download and save the *CSBG Tribal Plan & Application Fillable-PDF Tool* to your computer or network drive. This will allow you to save your information and re-open the tool later to modify or enter additional information as needed.

To download the file directly to your computer or to a disk:

- Position your cursor on the tool link and click with your right mouse button. (To avoid entering "preview" do not activate the link and open the form.)
- From the menu that pops up, select the "Save target as" option in Internet Explorer or the "Save link as" or similar option in another browser.
- You will then be prompted to choose a location to save the file.
- Select the location on your own computer or network and click on the "Save" button.
 Make a note of the location on your computer and the name of the file being saved for easy access.

From there, you can then open it with the free Adobe Reader program to complete the form. Adobe Reader is the only program that will allow you to work with the form properly. If you do not already have Adobe Reader, please use this link to install it to your machine for free.

• To download or update to the most recent free version of Adobe Acrobat Reader, visit the Adobe® Web site.

After you have downloaded and saved your fillable-PDF tools, open them with Adobe Reader and follow the instructions below to successfully complete forms.

Complete the Forms

Each fillable-PDF contains four types of interactive areas:

- **Checkboxes**: To check a box, position your cursor over the square and click to mark your answer.
- **Text boxes**: When you hover over any text box, a yellow pop-up will appear with directions to assist you. Once you have read the directions, click your cursor inside the shaded text box and begin typing. You can either type information directly into each field or copy and paste from another document. There are no character limits.

- **Date boxes:** To enter the date position your cursor in the shaded textbox and enter the date using the following format: mm/dd/yyyy. (Example: 09/01/2019)
- **Signature lines**: The *CSBG Tribal Plan & Application Fillable-PDF Tool* will request several original signatures for the form to be considered complete. While it is preferred that digital signatures are used in simplifying the reporting process, we fully understand that some offices and locations may have limited access to digital signature resources. Those who have digital signature resources may opt to use the Electronic Signature Process. Others may prefer to use the Manual Signature Process. Please choose the process best suited to your needs in signing your documents:

Electronic Signatures: Grantees who choose to use the Adobe Acrobat for digital signatures/certified ID's please use the following directions:

- Fully complete all information and save your document before starting the digital signature process. To save, choose "File > Save As" on the Adobe Reader menu. You will then be prompted to choose a location to save the document.
- Note: If a change must be made after adding a digital signature, all previous signatures will have to be revalidated by the person who originally signed.) We recommend keeping a back-up copy just in case additional changes have to be made after the document is signed. Before adding signatures save the PDF under a new name so that you have a completed un-signed copy of the PDF to return to for any possible future edits. (Example "CSBG Tribal Plan & Application Fillable-PDF Tool Complete 8.1.19")
- If you need any assistance with electronic signatures, please feel free to reach out to the CSBG Tribal T&TA team for assistance at 301-244-3557.
- Have the Authorized Tribal Official(s) electronically sign all signature lines. To
 enter an electronic signature, position your cursor in the shaded text box. Follow
 the prompts for a "Certified Signature."
- All signature lines must be signed for the application to be accepted by OCS.
 Signature lines can be found in the following sections:
 - o Page 6 line 1.5d
 - o Page 18 line 7.2c
 - o Page 30 line 8.1c
 - o Page 34 line 8.2c
 - o Page 39 line 8.3c
 - o Page 40 line 8.4c

 Once all signatures have been added, save the signed PDF and update the file name.

Manual Signatures: Grantees who choose to manually sign the required sections of the tool, please use the following directions:

- Fully complete all information and save your document before printing for signatures. To save, choose "File > Save As" on the Adobe Reader menu. You will then be prompted to choose a location to save the document.
- Print all pages of the tool.

Once the pages are printed check your Text boxes. If any of your text has been cut off from the shaded text box area you will need to complete a Long Answer Addendum and attach it to your PDF Plan & application.

- Please Note: To complete a Long Answer Addendum contact the CSBG Tribal T&TA team for direct assistance at 301 - 244 - 3557 or email at trialta@luxcg.com. You will need to provide the T&TA team with your completed and saved PDF file. Once the Long Answer Addendum is complete the Tribal T&TA team will return your completed PDF with the Addendum. Save this file with an updated name. Print all pages of the completed tool.
- Have the Authorized Tribal Official(s) provide original signatures to all signature lines.
- All signature lines must be signed for the application to be accepted by OCS.
 Signature lines can be found in the following sections:
 - o Page 18 line 7.2c
 - o Page 30 line 8.1c
 - o Page 34 line 8.2c
 - o Page 39 line 8.3c
 - o Page 40 line 8.4c
- Once all signatures have been added, scan the entire signed document and save it as a .PDF file. Please do NOT save scanned documents as images.

Save PDFs of the Additional Required Materials

OCS requires that a few additional materials be attached to your completed CSBG Tribal Plan and Application. To follow are the required additional materials:

- Public Hearing announcements
- State Recognition documentation (only if citation of State statute was unavailable)
- Tribal Resolution (only if representing more than one Tribe)

Please Note: Returning grantees please do NOT upload a PDF version of the SF-424M form or a copy of the Federal Register into the OLDC System.

Please save these additional materials as PDF files by scanning a document (if not already an electronic document) and choosing the File Format "PDF" in the "File > Save As" options. Documents should not be encrypted or password-protected. Please do NOT save scanned documents as images.

Saving and Uploading Images

Many CSBG Tribal grantees choose to share pictures of the great work the program is doing their community. These pictures help showcase the CSBG stories in Native communities. If you choose to include pictures with your CSBG Tribal Plan and Application, please follow these quick steps:

- Place all images in a Word Document
- Save Word doc in the same location as your CSBG Tribal Plan. To save, choose "File > Save As". File Type > > PDF

Combine all Final PDFs

Please combine all final PDFs into one document, no larger than 10 MB. (This includes the completed and signed *FY20 Tribal Plan and Application, Additional Required Materials, and any Additional Optional Materials.*) To combine your materials into one PDF you will need to have access to Adobe Pro or Adobe Pro DC. These are not free programs. If you do not have access to these programs, please contact the CSBG Tribal T&TA team for direct assistance at 301-244-3557.

- Combine all materials BEFORE adding electronic signatures,
- Open all PDF documents (the completed *FY20 Tribal Plan and Application, combined Additional Required Materials, and combined Additional Optional Materials*) in Adobe Pro or Adobe Pro DC.
- Make sure you do not have any other PDF documents open.
- Click "Tools" from the Adobe toolbar at the top of the screen.

- Select "Combine."
- Select "Combine all opened files."
- Once combined, the file will be renamed "Binder."
- Click "Save As" and rename the binder file.
- Make a note of the location on your computer and the name of the file being saved for easy access.

Submit Your Final Documents

After completing, signing, and saving all of your PDFs, you will be ready to submit them to OCS as your official FY20 Tribal Plan and Application package. (Instructions for submitting your final package to OCS can be found on page 24 of this guide.)

Ask for help anytime!

The CSBG Tribal T&TA team is here to help. Please contact us directly if you have any questions as you complete your Tribal Plan and application materials. You can reach us at 301-244-3557 or tribalta@luxcg.com.

CSBG TRIBAL PLAN GUIDANCE

As you prepare to use the CSBG Tribal Plan fillable-PDF tool, please review the following instructions and gather the information you will need to complete each item.

OLDC ACCESS

Current CSBG Grant Administrators: Login to the OLDC System and confirm that CSBG is listed as one of your programs. If you need CSBG added to an existing OLDC account, are requesting a role change, or your contact information needs to be updated please complete an OLDC Access Form and submit to Niki Frazier at nikita.frazier@acf.hhs.gov.

If you are unable to log in, you can reset your password in OLDC or request this action from Niki Frazier at nikita.frazier@acf.hhs.gov. (For more information on accessing the OLDC System, please review our *Guide to the OLDC System* webinar recording.)

New CSBG Administrators (Current Grantees): To gain access to the OLDC, new administrators of *current CSBG grantees* must complete an OLDC Access Form and email it to Niki Frazier at nikita.frazier@acf.hhs.gov.

Prospective Grantees: Any Federally- or State-recognized Indian Tribe or Tribal Organization that is interested in receiving CSBG funds directly must first contact the Office Community Services at csbgtribes@acf.hhs.gov to receive specific instructions. First-time applicants/prospective grantees will then submit the following before completing a CSBG Tribal Plan and Application:

- Employer Identification Number (EIN) Number; and
- A signed statement of agreement between the Tribe or Tribal Organization and the State confirming the Tribal population and the percentage of Tribal poverty in the state.

CSBG TRIBAL PLAN & APPLICATION MATERIALS

SF-424M

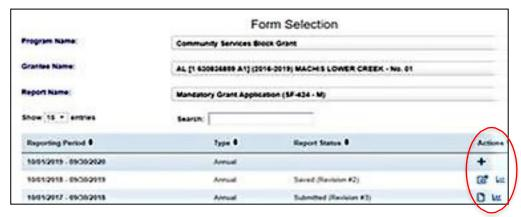
(Page 3 of the CSBG Tribal Plan & Application Fillable-PDF Tool.)

SF-424M Form: All grantees must provide updated SF-424M Form with their application materials. (Including those grantees in the middle of a two-year plan.)

Renewing Grantees: Renewing current grantees will complete the SF-424M Form information via the OLDC System. We recommend using Goggle Chrome for increased usability. Please use the following instructions:

- **Program Name**: Select Community Services Block Grant
- **Grantee Name:** Enter Name of Tribe or Tribal Organization
- **Report Name**: Select *Mandatory SF-424M*
- **Report Period**: Enter *Current Fiscal Year* (10/01/19–09/30/20)

Select the needed "Action" on the row corresponding with the correct reporting period.



- **To Initiate Report:** Select the plus sign icon +
- **To Edit Report:** Select the paper and pencil icon
- **To Revise Report:** Select the paper icon

OLDC will then prompt you for additional information. Please use the following instructions:

For a one-year plan (FY20 only)

- **1.a Type of Submission:** Select *Plan*
- **1.b Frequency:** Select *Annual*
- 1.c Consolidated Application Plan Request: Ignore section
- **1.d Version** Select *Initial*

For a new two-year plan (FY20 and FY21)

- **1.a Type of Submission:** Select *Plan*
- **1.b. Frequency:** Select *Other*
 - o Under "Other Specify" write "Two-year Plan FY 2020 and FY 2021"
- 1.c Consolidated Application Plan Request: Ignore section
- **1.d Version** Select *Initial*

For the second year of a two-year plan (FY19 of a previously approved two-year plan)

- **1.a Type of Submission:** Select *Plan*
- **1.b. Frequency:** Select *Other*
 - o Under "Other Specify" write "Year Two of Two-year Plan"
- 1.c Consolidated Application Plan Request: Ignore section
- **1.d Version** Select *Update*

For further instructions on completing the SF-424M form and uploading your application materials in OLDC System, please review our *Guide to the OLDC System* webinar recording.

Prospective Grantees: Follow the instructions provided by your OCS Program Specialist after submitting your Employer Identification Number (EIN) Number and signed Tribal-State statement of agreement regarding population and poverty numbers.

SECTION 1

TRIBAL CSBG ADMINISTRATIVE INFORMATION

(Page 3 of the CSBG Tribal Plan & Application Fillable PDF Tool)

- 1.1. Name of Tribe or Tribal Organization
 - 1.1.a. Fiscal years covered by the plan
- 1.2. **Transmittal Letter**: The Transmittal Letter is a signed letter that includes:
 - 1.2.a Name of Tribe or Tribal Organization
 - 1.2.b Fiscal years covered by the plan
 - 1.2.c Name and contact information for the Tribe or Tribal Organization's Authorized Official who would receive the CSBG Grant Award. (Example: Chairman, Chief, CEO, etc)
 - 1.2.d Name of Authorized Tribal Official
 - 1.2.e Title of Authorized Tribal Official
 - 1.2.f Street address of Authorized Tribal Official
 - 1.2.g City, State, and Zip Code of Authorized Tribal Official
 - 1.2.h Telephone number of Authorized Tribal Official
 - 1.2.i Fax number of Authorized Tribal Official
 - 1.2.j Email address of Authorized Tribal Official
 - 1.2.k Website for Tribe/Tribal Organization

1.3. Tribal CSBG Program Contact Person

- 1.3.a Name the Tribe or Tribal Organization's CSBG Tribal Program Contact who will administer the CSBG program. (This is a contact person in your Tribe or Tribal Organization who will interact with OCS and the CSBG T&TA Program throughout the year.)
- 1.3.b Title of CSBG Tribal Program Contact
- 1.3.c Street address of CSBG Tribal Program Contact
- 1.3.d City, State, and Zip Code of SBG Tribal Program Contact

- 1.3.e Telephone number of CSBG Tribal Program Contact
- 1.3.f Fax number of CSBG Tribal Program Contact
- 1.3.g Email address of CSBG Tribal Program Contact

1.4. Delegation of Authority

(If appropriate) The delegation of authority made by the Chairperson/Chief/CEO of the Tribe or Tribal Organization to another person to certify the plan on their behalf. (This individual is allowed to sign all application documents requiring a CEO signature). Please Note: The designation should be updated whenever there is a change to the designee.

- 1.4.a Name of Authorized Tribal Official
- 1.4.b Title of Authorized Tribal Official
- 1.4.c Telephone number of Authorized Tribal Official
- 1.4.d Email address of Authorized Tribal Official

1.5. Chairperson/Chief/CEO Signature

- 1.5.a Name of Tribe
- 1.5.b Name of Chairperson/Chief/CEO
- 1.5.c Title of the Chairperson/Chief/CEO
- 1.5.d Signature of Chairperson/Chief/CEO (Follow instructions for adding electronicor manual signatures.)

SECTION 2

TRIBAL RESOLUTION & FEDERAL/STATE RECOGNITION

(Page 7 of the CSBG Tribal Plan & Application Fillable PDF Tool)

- 2.1. **Tribal Resolution**: A Tribal organization representing more than one Indian Tribe will be eligible to receive block grant funds on behalf of a particular Tribe only if the Tribe has by resolution authorized the organization's action. Current signed and dated copies of the Tribal Resolutions granting authority for a Tribe or Tribal Organization to seek and administer CSBG funding must be included in the application.
- 2.2. **Federal or State Recognition**: All Tribes must provide documentation verifying the Federal or State recognition of the Tribe or Tribal organization covered by this plan.

- 2.2.a Documentation for Tribes with Federal recognition includes providing the full name of the Tribe or Tribal Organization as it appears in the *U.S. Federal Register list of Indian Entities Recognized by and Eligible To Receive Services From the United States Bureau of Indian Affairs*, published on 02/01/2019.
- 2.2.b Documentation for Tribes without Federal Recognition must include proof of their State recognition. This proof includes providing a link to proof of State Recognition or citation information for the State statute or code acknowledging State Recognition.

SECTION 3

TRIBAL CSBG PLAN MISSION, GOALS, & OBJECTIVES

(Page 8 of the CSBG Tribal Plan & Application Fillable PDF Tool)

- 6.1 **Mission and Responsibility**: A description of the mission and responsibilities of the agency or department within the Tribe or Tribal Organization that will administer the CSBG program.
 - 3.1.a. **CSBG Goals and Objectives:** A description of the CSBG-specific goals and objectives for the proposed CSBG funding within the Tribe or Tribal Organization.

SECTION 4

PUBLIC HEARING REQUIREMENTS

(Page 10 of the CSBG Tribal Plan & Application Fillable PDF Tool)

4.1 **Evidence of Public Hearing:** The application must show evidence that the Tribe or Tribal Organization made the CSBG Tribal Plan available for public review and comment in conjunction with the development of the plan as required under Section 676(e)(2) of the CSBG Act. This includes providing the date, time and location the actual hearing tookplace.

4.1.a The Tribe or Tribal Organization will attach a copy of their Public Hearing announcement in the OLDC system.

Date Enter a date for each hearing in the boxes below	Location Enter the location and address for each public hearing in the boxes below.

Figure 1: Screenshot of 4.1a in the CSBG Tribal Plan PDF Tool

SECTION 5

USE OF FUNDS AND FISCAL CONTROLS

(Page 11 of the CSBG Tribal Plan & Application Fillable PDF Tool)

5.1 **Planned CSBG Allocation Funds:** According to the CSBG Act, not more than five (5) percent can be allocated to administrative items, and not less than 95 percent can be allocated to program funds. The planned allocation in percent for Administrative and Program CSBG funding must be provided. If this is a two-year plan, the planned allocations for both years must be provided.




Figure 2: Screenshot of 5.1 in the CSBG Tribal Plan PDF Tool

5.2 **Limitation on the Use of Funds**: The Tribe or Tribal Organization acknowledges and assures that they will abide by the CSBG limitations outlined in Section 678F of the CSBG Act as follows:

Funds will not be used "for the purchase or improvement of land, or the purchase, construction, or permanent improvement (other than low-cost residential weatherization or other energy-related home repairs) of any building or other facility" without an approved federal waiver. (View instructions in Section 678F of the CSBG Act for information on waivers for construction.)

5.3 **Single Audit Review**: The date and the period (timeframe) that the most recent audit covers.

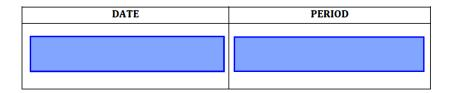


Figure 3: Screenshot of 5.3 in the CSBG Tribal Plan PDF Tool

SECTION 6

INCOME ELIGIBILITY REQUIREMENTS & TARGET COMMUNITIES

(Page 13 of the CSBG Tribal Plan & Application Fillable PDF Tool)

- 6.1 **Income Eligibility Requirements & Target Communities**: The CSBG program requires that services be provided to those who meet specific CSBG income guidelines. The income eligibility requirement for participants is up to 125% of the poverty line. The following information must be provided to verify that funds have been used in accordance with the income guidelines.
 - 6.1.a **Income Eligibility Requirements**: A description of any policy and/or procedures for income eligibility, such as treatment of income and family/household composition.
 - 6.1.b **Target Communities**: A description of how the organization ensures that services target and benefit low-income communities, for those services that provide a community-wide benefit.

SECTION 7

CSBG ASSURANCES & IMPLEMENTATION NARRATIVES

(Page 15 of the CSBG Tribal Plan & Application Fillable PDF Tool)

Community Services Block Grant Assurances

Community Services Block Grant Reauthorization Act of 1998: P.L. 105-285g

Statement of CSBG Assurances confirm that the Tribe or Tribal Organization will read all sections of the CSBG Assurances (summarized below and detailed in Section 676 of the Community Services Block Grant Reauthorization Act of 1998: P.L. 105-285) and apply the Authorized Tribal Official's signature to affirm.

Note: Signatures will be authorized for up to two-years (FY20 and FY21) provided that there is not a change in the Authorized Official. If there is a change in Authorized Official, new signatures will be needed on the FY21 CSBG Tribal Plan & Application.

7.1 Statement of CSBG Assurances: As a part of the annual or biannual application and plan required by subsection 676 of Community Services Block Gant Act, as amended, (412 U.S. C.9901 et seq.) (The Act), the designee of the Chief Executive of the State hereby agrees to the Assurances in Section 676 of the Act (summarized below and detailed in Section 676 of the CSBG Act) —

Programmatic Assurances

- (1) An assurance that funds made available through the grant or allotment will be used for at least one of the following purposes [per 676(b)1]
 - (A) to support activities that are designed to assist low-income families and individuals, including families and individuals receiving assistance under part A of title IV of the Social Security Act (42 U.S.C. 601 et seq.), homeless families and individuals, migrant or seasonal farm workers, and elderly low-income individuals and families:
 - (i) to remove obstacles and solve problems that block the achievement of self-sufficiency;
 - (ii) to secure and retain meaningful employment;
 - (iii) to attain an adequate education with particular attention toward improving literacy skills of the low-income families in the community, which may include family literacy initiatives;
 - (iv) to make better use of available income;
 - (v) to obtain and maintain adequate housing and a suitable living environment;

- (vi) to obtain emergency assistance through loans, grants, or other means to meet immediate and urgent individual and family needs;
- (vii) to achieve greater participation in the affairs of the communities involved, including the development of public and private grassroots partnerships with local law enforcement agencies, local housing authorities, private foundations, and other public and private partners.
- (B) to address the needs of youth in low-income communities through youth development programs that support the primary role of the family, give priority to the prevention of youth problems and crime, and promote increased community coordination and collaboration in meeting the needs of youth, and support development and expansion of innovative community-based youth development programs that have demonstrated success in preventing or reducing youth crime, such as
 - (i) programs for the establishment of violent-free zones that would involve youth development and intervention models (such as models involving youth mediation, youth mentoring, life skills training, job creation, and entrepreneurship programs);
 - (ii) after-school childcare programs
- (C) to make more effective use of, and to coordinate with, other programs related to the purposes of this subtitle.
- (2) An assurance that information provided by the Tribe will contain the following [per 676(b)3]
 - (A) a description of the service delivery system, for services provided or coordinated with funds made available through grants made under section 675C(a), targeted tolow-income Individuals and families in communities within the Tribe;
 - (B) a description of how linkages will be developed to fill identified gaps in the services, through the provision of information, referrals, case management, and follow-up consultations;
 - (C) a description of how funds made available through grants made under section 675C(a) will be coordinated with other Public and private sources;
 - (D) a description of how the Tribe will use the funds to support innovative initiatives, which may include fatherhood initiatives and other initiatives with the goals of strengthening families and encouraging effective parenting.
- (3) An assurance that the Tribe will provide, on an emergency basis, for the provision of such supplies and services, nutritious foods, and Related services, as may be necessary to counteract conditions of Starvation and malnutrition among low-income individuals. [per 676(b)4]

- (4) An assurance that the Tribe will ensure coordination between anti-poverty programs in each community within the Tribe, and ensure, where appropriate, the emergency energy crisis intervention programs under title XXVI (relating to low-income home energy assistance) are conducted in such community. [per 676(b)6]
- (5) An assurance that the Tribe will permit and cooperate with Federalinvestigations undertaken in accordance with section 678D. [per 676(b)7]
- (6) An assurance that the Tribe will participate in the Results Oriented Management Accountability (ROMA) System, another performance measure system for which the Secretary facilitated development pursuant to section 678E(b), or an alternative system for measuring performance and results that meets the requirements of that section, and a description of outcome measures to be used to measure performance in promoting self-sufficiency, family stability, and community revitalization. [per 676(b)13]

Administrative and Financial Assurances

The Tribe further agrees to the following administrative assurances, as required under the Community Services Block Grant Act —

- (1) An assurance to prohibit any activities to provide voters and prospective voters with transportation to the polls or provide similar assistance in connection with an election or any voter registration activity as required by Section 678F(b)(2)(B) and (C) of the Act.
- (2) An assurance to expend for administrative expenses an amount not to exceed the greater of five percent of its allotment or the percentage represented by the ratio of 55.000 to the smallest State allotment for the fiscal year as required by Section 675(C)(b)(2) of the Act.
- (3) An assurance that the Tribe agrees to provide that fiscal control and fund accounting procedures will be established as may be necessary to assure the proper disbursal of the accounting for Federal funds paid to the Tribe or Tribal Organization under this subtitle, including monitoring the assistance under this subtitle. 678D(a)(1)(A)
- (4) An assurance that each Tribe that expends \$750,000 or more (during the fiscal year) in all types of Federal financial assistance must conduct an audit in accordance with the Single Audit Act, P.L. 98-502 (3) U.S.C 75 and OMB Circular A-133 Subpart B).678D(2)(B)
- (5) An assurance that the Tribe will make each CSBG Tribal Plan or revised planavailable for public inspection in such a manner as will facilitate public review of and comment on the proposed use and distribution of CSBG funds. [per 676(a)(2)(B) and 676(e)(2)]

Other Administrative Certifications

The Tribe also certifies the following —

- (1) To provide assurances that cost and accounting standards of the Office of Management and Budget shall apply to a recipient of Community Services Block Grant program funds. [per 678D(a)(1)(B), as well as 2 CFR 200, Uniform Administrative Requirements and 45 CFR 75]
- 7.2 **Authorized Tribal Official Affirmation Signature:** These assurances will be valid for two years unless the organization and/or the official changes.
 - 7.2.a Name of Tribe or Tribal Organization
 - 7.2.b Name of Authorized Tribal Official
 - 7.2.c Signature of Authorized Tribal Official (Follow instructions for adding electronic or manual signatures.)

7.3 Implementation of CSBG Assurances

- 7.3.a. **CSBG Service Delivery System**: A description of the service delivery system for services provided by or coordinated with CSBG funds.
- 7.3.b. **CSBG Geographical Areas and Individuals:** Information about areas and categories of individuals to be served with CSBG funds.
- 7.3.c. **Method & Criteria for Distribution of Funds:** A description of the criteria and method used for the distribution of CSBG funds.
- 7.3.d. **Purpose of Funds:** Tribes are required to implement at least one of the programmatic assurances as stated in Section 676(b) of the CSBG Act of the CSBG Act. Provide a description of the activities to be supported with CSBG funds that will address at least one of the following areas (for any section that is not applicable, please type N/A):
 - 7.3.d.i. Assist low-income families and individuals in removing obstacles that block the achievement of self-sufficiency; secure and retain meaningful employment; attain adequate literacy and education; make better use of available income; obtain and maintain adequate housing; obtain emergency assistance; and achieve greater participation in the affairs of the communities.
 - 7.3.d.ii. Address the needs of youth in low-income communities through youth development programs, such as programs for the establishment of violence-free zones and after- school childcare programs.
 - 7.3.d.iii. Make more effective use of, and to coordinate with, other programs related to the purposes of the CSBG Act (including welfare reform efforts).

- 7.3.e. **Linkages:** A description of how linkages will be developed to fillidentified gaps in services, through the provision of information, referrals, case management, and follow up consultations.
- 7.3.f. **Coordination with Other Public and Private Resources:** A description of how funds made available will be coordinated with other public and private resources.
- 7.3.g. **Innovative Community and Neighborhood-based Initiatives**: A description of how funds will be used to support innovative community and neighborhood-based initiatives related to the purposes of the CSBG, which may include fatherhood initiatives and other initiatives with the goal of strengthening families and encouraging effective parenting.
- 7.3.h. **Plan for the provision of emergency services**: A description of how the provision of emergency services will be provided with CSBG funds. (Optional Description)
- 7.3.i. **Performance Management and Accountability System**: A description of the outcome measures to be used to measure the performance of CSBG-specific goals and objectives in promoting self-sufficiency, family stability, and community revitalization. (Optional Description)

SECTION 8

FEDERAL CERTIFICATIONS

(Page 29 of the CSBG Tribal Plan & Application Fillable PDF Tool)

Each of the four following certifications needs to be reviewed and signed by the Chairperson/Chief/CEO. Certifications must show signatures signed by the Chairperson/Chief/CEO. If the Chairperson/Chief/CEO has delegated this responsibility, a written confirmation of such a delegation signed by the Chairperson/Chief/CEO must be indicated in the Transmittal Letter. If advance scheduling is required to obtain the Chairperson/Chief/CEO signatures, please schedule well in advance of the September 1 deadline.

Please Note: Signatures will be authorized for up to two-years (FY20 and FY21) provided that there is not a change in the Authorized Official. If there is a change in Authorized Official, new signatures will be needed on the FY21 CSBG Tribal Plan & Application.

Certification Regarding Lobbying

8.1. Authorized Tribal Official Signature (8.1a – 8.1c)

Certification Regarding Drug-Free Workplace Requirements

8.2. Authorized Tribal Official Signature (8.2a – 8.2c)

Certification Regarding Debarment, Suspension, and Other Responsibility Matters

8.3. Authorized Tribal Official Signature (8.3a – 8.3c)

Certification Regarding Environmental Tobacco Smoke

8.4. Authorized Tribal Official Signature (8.4a – 8.4c)

SECTION 9

ANNUAL REPORT

(Page 41 of the CSBG Tribal Plan & Application Fillable PDF Tool)

Mandatory Annual Report: All renewing grantees must submit an Annual Report December 30 of each year (including grantees with previously-approved two-year CSBG Tribal Plans). The Annual Report is a narrative description of how the grantee met its CSBG goals and objectives and provides information on the types of projects supported with CSBG funding awarded in the previous fiscal year.

9.1. The Tribe or Tribal Organization affirms that it will complete a FY19 CSBG Annual Report by December 30, 2019

REVIEWING & SAVING COMPLETED TOOLS

Review all sections of the *CSBG Tribal Plan & Application Fillable-PDF Tool* to be sure that all fields are complete.

Fully complete all information and save your document before starting the signature process. To save, choose "File > Save As" on the Adobe Reader menu. You will then be prompted to choose a location to save the document.

ADDING SIGNATURES

The *CSBG Tribal Plan & Application Fillable-PDF Tool* will request several original signatures for the tool to be considered complete. While it is preferred that digital signatures are used in simplifying the reporting process, we fully understand that some offices and locations may have limited access to digital signature resources. Those who have digital signature resources may opt to use the Electronic Signature Process. Others may prefer to use the Manual Signature Process. Please choose the process best suited to your needs in signing your documents.

All signature lines must be signed for the application to be accepted by OCS. Signature lines can be found in the following sections:

- Page 18 line 7.2c
- Page 30 line 8.1c
- Page 34 line 8.2c
- Page 39 line (8.3c)
- Page 40 line (8.4c)

Detailed instructions for adding signatures to the *CSBG Tribal Plan & Application Fillable-PDF* can be found on page 5 of this guide.

SUBMITTING THE CSBG TRIBAL PLAN & APPLICATION MATERIALS TO OCS

Renewing applicants:

Note: Please remember that renewing grantees in the middle of an approved two-year plan must submit an updated SF-424M by September 1st and a CSBG Annual Report by December 30th each year. They do not, however, need to resubmit their CSBG Tribal Plan.

- Save all documents for reference and future administrators.
- Sign into the OLDC System. (Detailed instructions on using the OLDC System, can be found in our *Guide to the OLDC System* webinar recording.)
- Fill out the SF-424M electronic form, if you haven't already. (Detailed instructions can be found on page 10 of this guide.)
- Upload the following PDFs into the OLDC system: your completed and signed *FY20 Tribal Plan and Application*, and *Combined Additional Required Materials*. (Detailed instructions on using the OLDC System, can be found in our *Guide to the OLDC System* webinarrecording.)

First-time applicants: Follow the instructions provided by your OCS Program Specialist after submitting your EIN and Tribal-State agreement letter.

HELP IS AVAILABLE ANYTIME!

Remember that help is always available anytime from the CSBG Tribal T&TA Program team at tribalta@luxcg.com or 301-244-3557.